Keep Your Business Running Smoothly!!



Use MDS Hidden Assets

- Tools to help solve customer service questions
- Helpful reports and alerts to keep billing from being held up
- Reports to keep the inventory that you are selling and get rid of dead inventory
- How files are updated in MDS

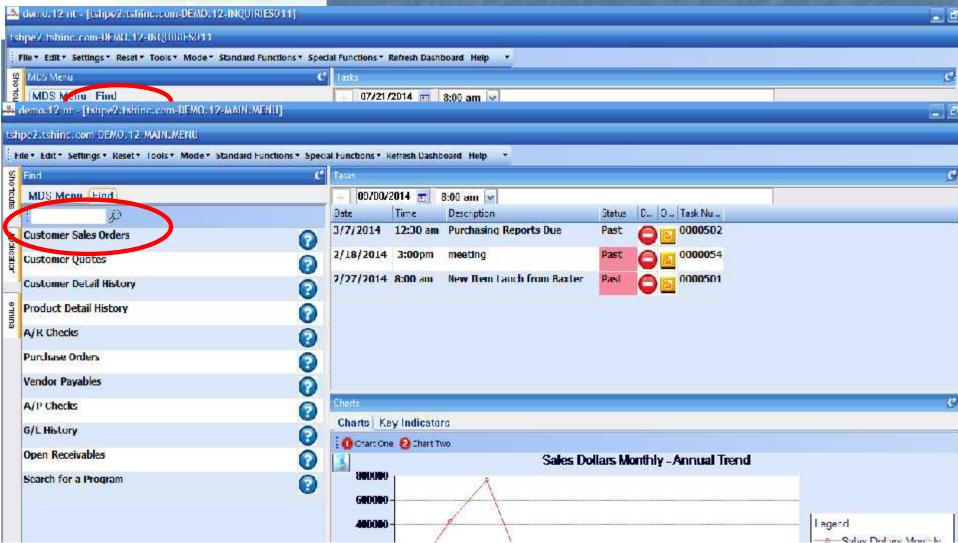


Where is my order?

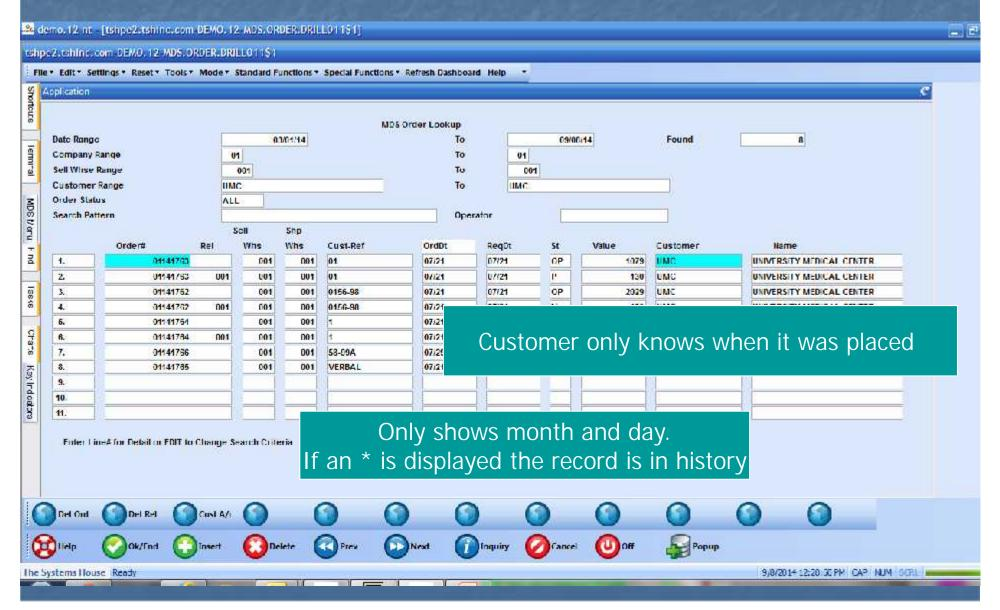




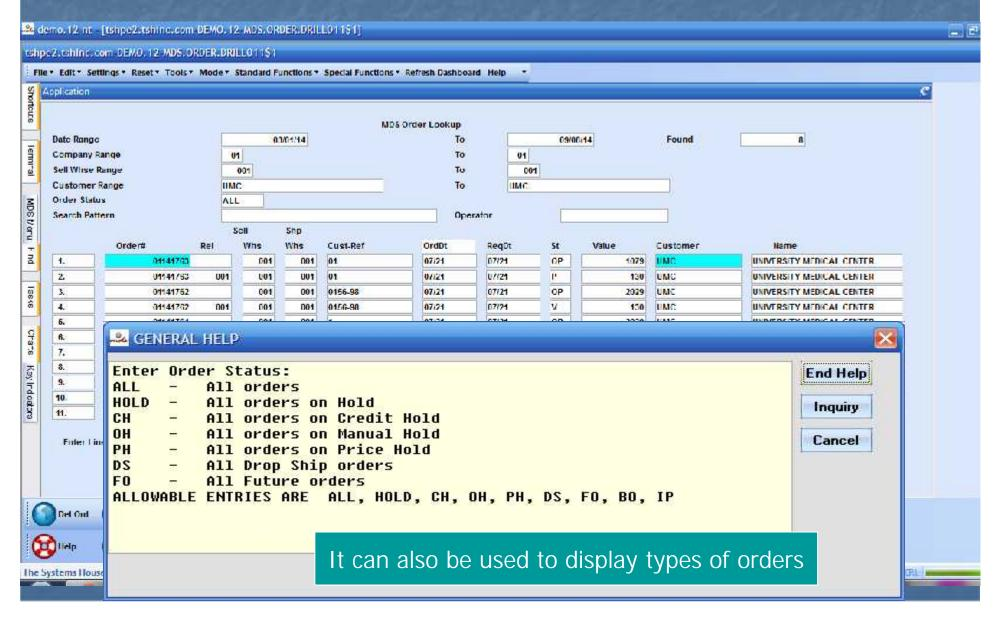
Where is my order?



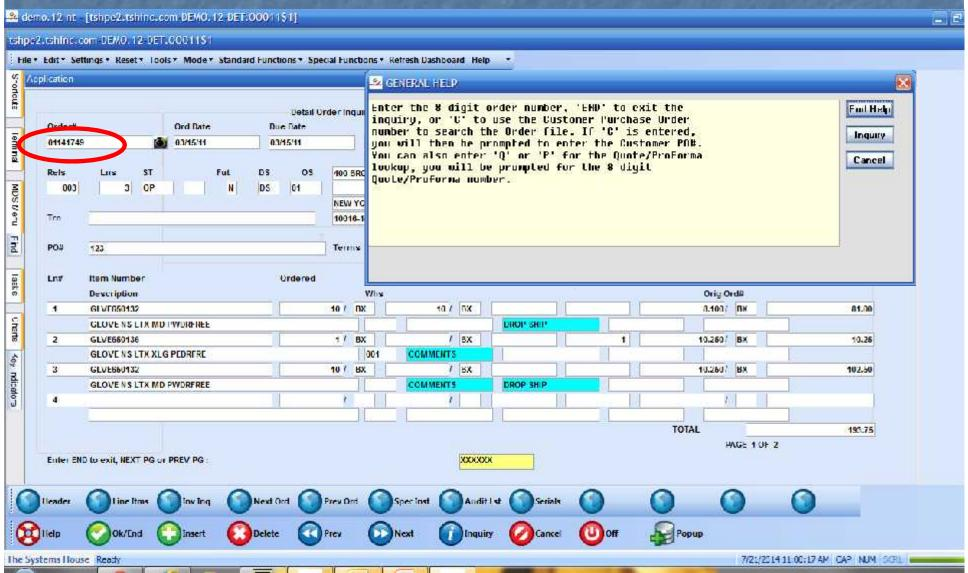
MDS Order Lookup



MDS Order Lookup



Another Option: Customer Po, Web, Quote, or Order No



Is it on backorder? How can I release it?

- Specific Order Release
- Manually Release a Backorder
- Can be used to Force a Shipment
- Order Entry of a New Order to Fill Backorders on the New Shipment.
- Backorder Allocation
 - Order Allocation
 - Release Processing
 - Manual Allocation

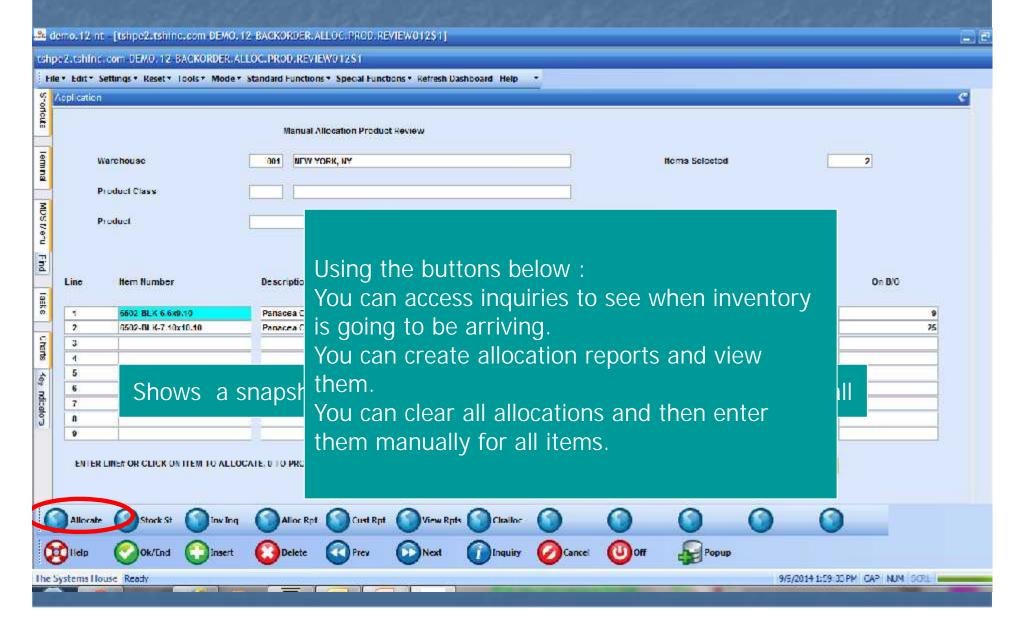
Backorder Allocation

- On Demand Auto or Manual process and EOD
 - Future Orders are Converted
 - Creates PROD.AVAIL file for All Backorder Items
 - Creates ALLOC file for all Orders with Backorders
 - Assigns Product Based on Order Priority, Customer Priority and Order Date
 - Last Step Creates Releases from the ALLOC file
- Backorder Priority Changes

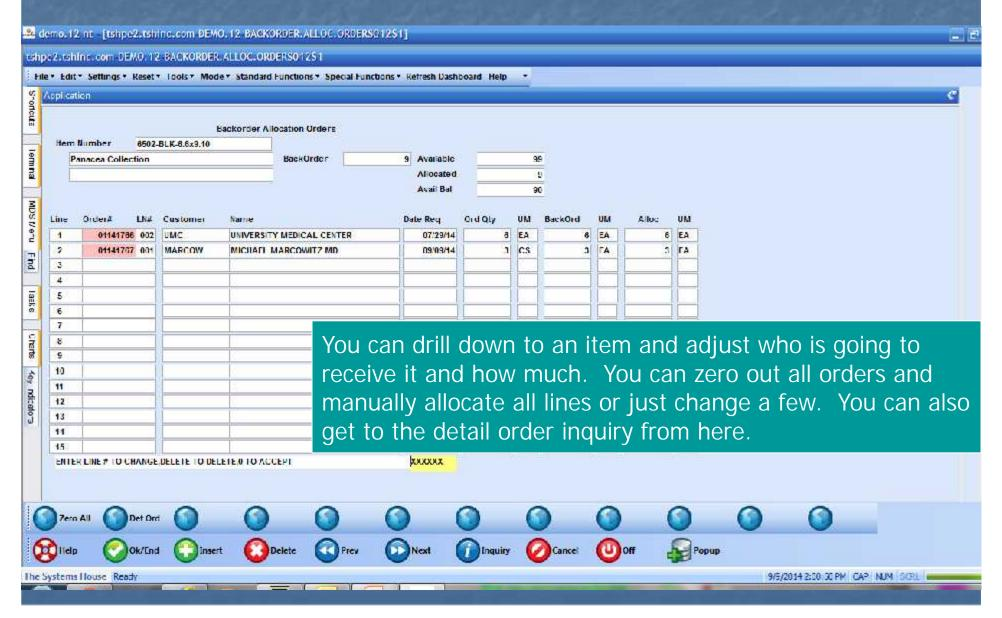
Manual Allocation

- Use this process to be sure your best customers receive hard to get inventory first
- Use this to also quickly force out inventory for a specific product or product class that has just been received
- This process can't be used with automatic lot selection in order entry

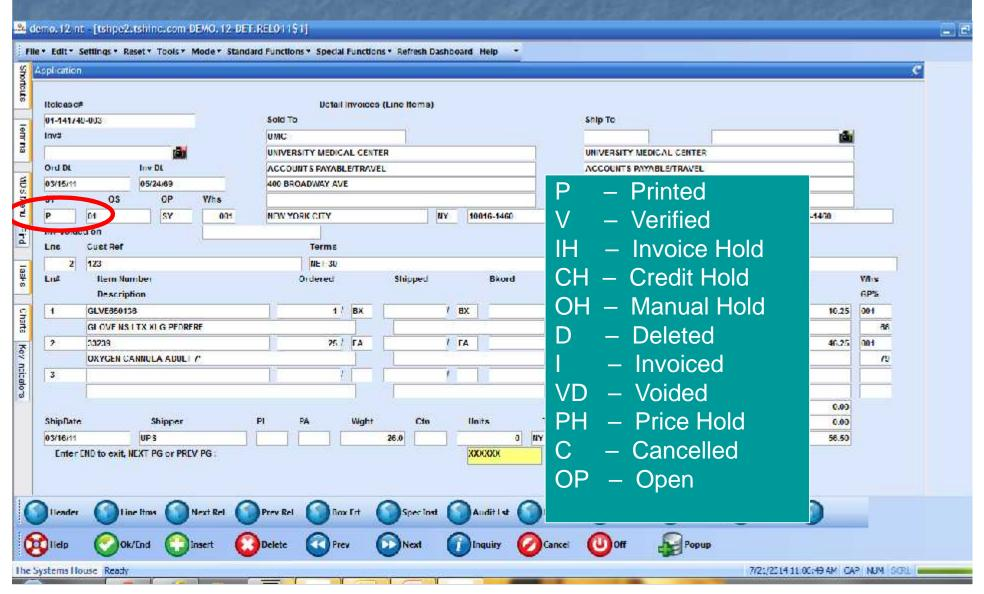
Manual Allocation



Manual Allocation



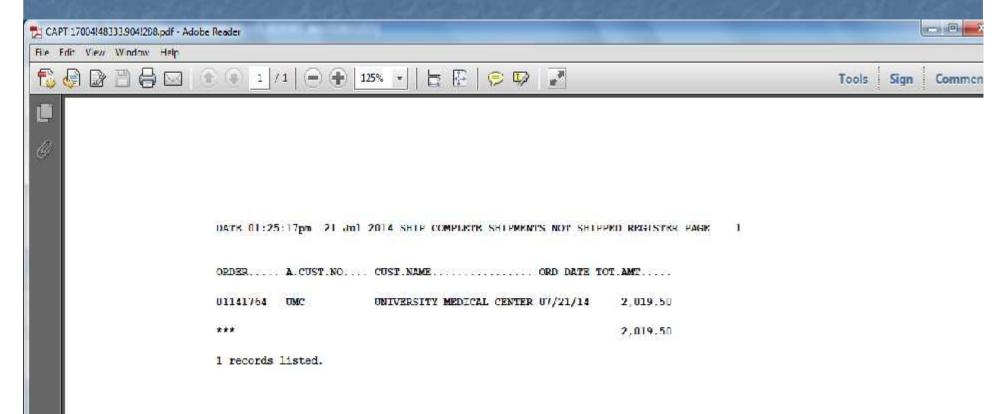
Not on backorder check the status of the release



If it is on hold use one of the following to remove it

- Manual Order Hold Maintenance
 - Change manual holds for selected orders
- Release Maintenance
 - Remove price hold / invoice error issues
- Credit Hold / Price Hold Review
 - Be sure to checkout the new Review Shipments on price hold feature
- Invoice Error Maintenance
 - Correct credit card failures

Pending Complete Ship Report

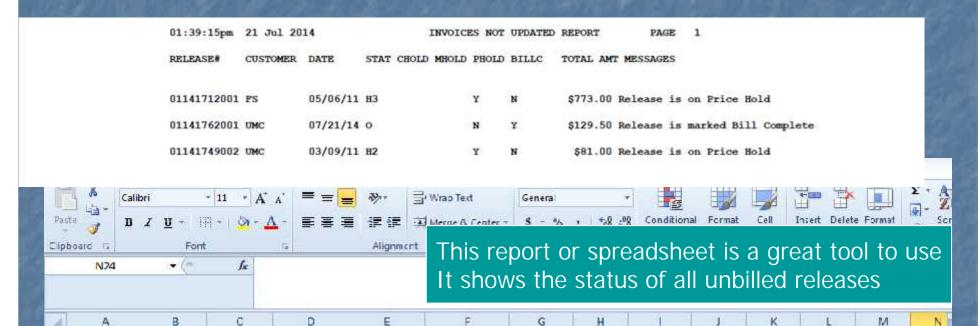


Is your order on this report?
Find out what items are missing and contact vendor for an update
Remove the ship complete flag in release preview

Reports to review

- Daily In pick GT 2 Days Report
 - List all releases that have been printed and sent to the warehouse, but not yet verified
- Price Hold Report
 - Lists all releases that may or may not have shipped based on your choice. If not shipped you may lose the sale, if shipped you are not getting paid.
- Credit Hold Report
 - List all releases that are waiting approval so they can be shipped
- Order Hold Report
 - List all releases that are waiting approval so they can be shipped

Shipments Not Invoiced Report / Excel



STATUS CODE CREDIT HOLD MANUAL HOLD PRICE HOLD BILL COM TOTAL AMT MESSAGES

Y

\$7/3.00 Release is on Price Hold

\$81.00 Release is on Price Hold.

\$129.50 Release is marked Bill Complete

INVOICES NOT UPDATED Report Date: 09/09/14 02:55pm

5/6/2011 H3

3/9/2011 H2

//21/2014 O

CUSTOMER DATE

RELEASE

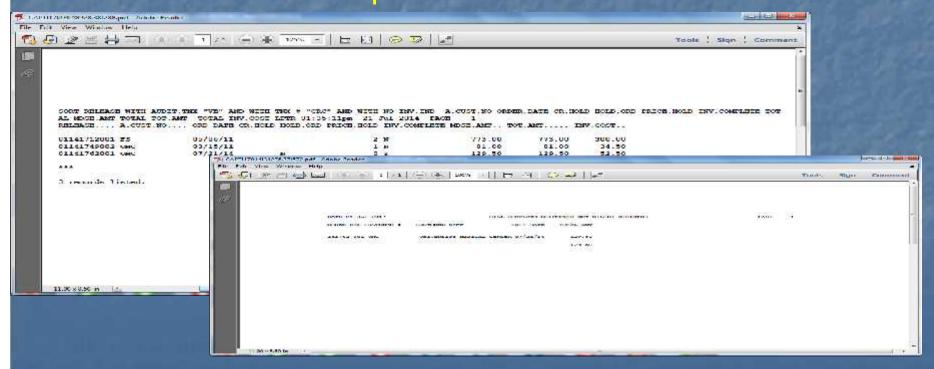
1141/12001 FS

1141/62001 UMC

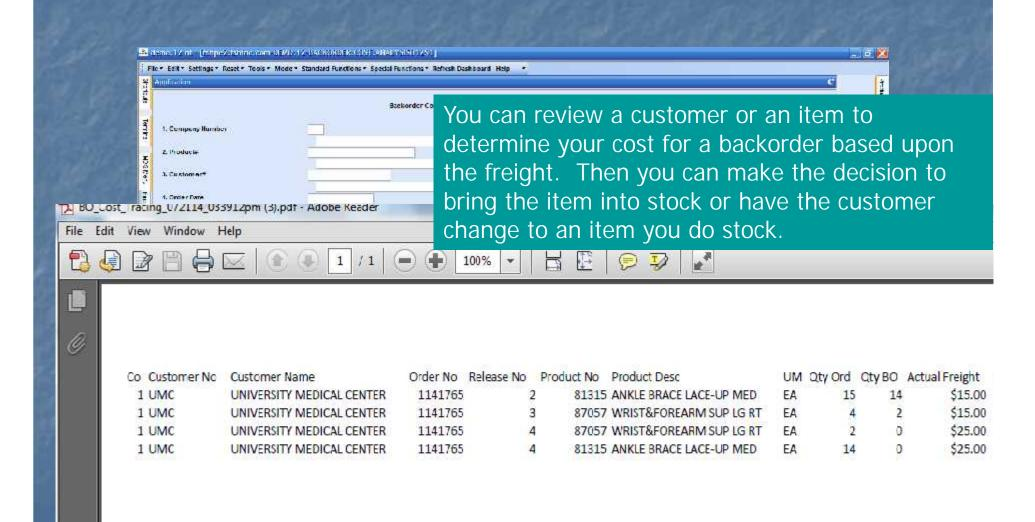
1141749002 UMC

Additional reports to identify billing issues

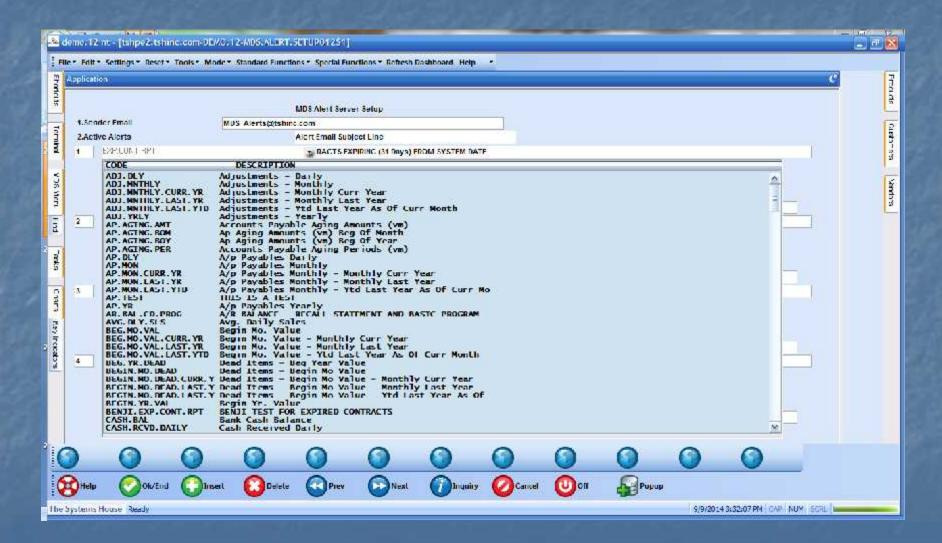
- Bill Complete Shipments not Billed
- Releases Verified and Not Invoiced
- Invoiced Releases with Failed Auth Codes
- Invoice Error Report



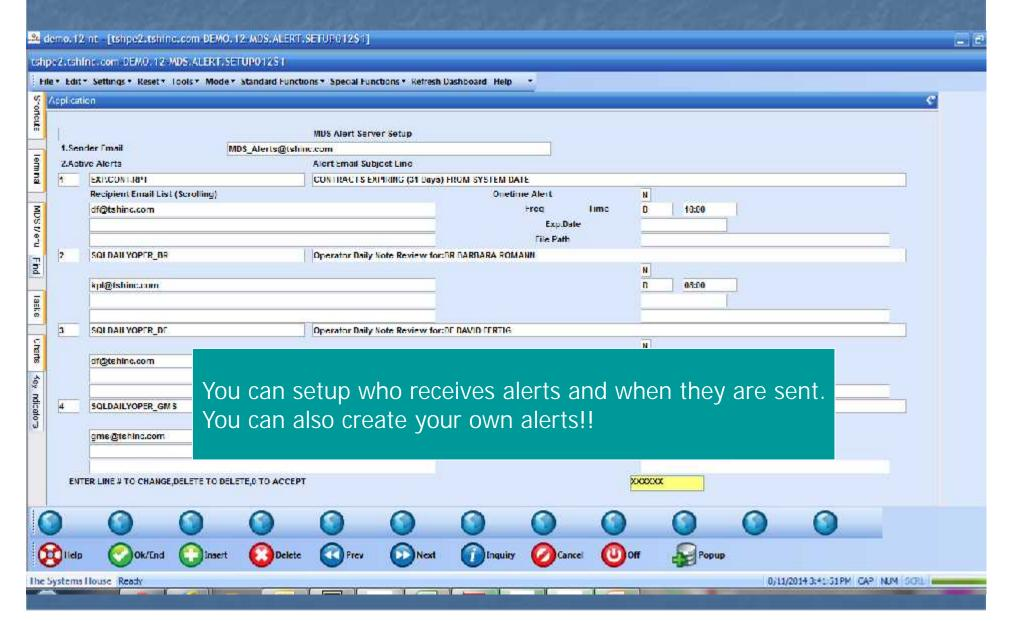
Backorder Tracing Report



MDS Alerts



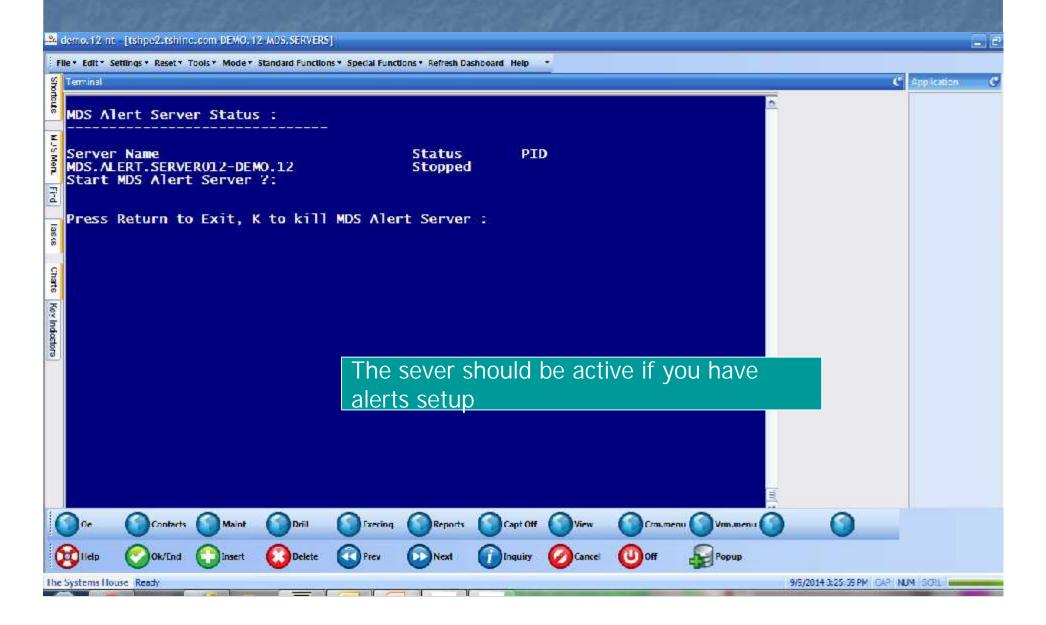
MDS Alerts



Server Status



MDS Alert Server Status



Reports to help stock the inventory you are selling

- ABC Ranking Report
- Inventory Analysis
- Excess Inventory Report
- Descending Product Sale Reports

ABC Ranking

- ABC Ranking allows you to create and maintain the proper safety stock
- Higher safety stock results in higher service levels – but results in higher inventory costs
- Lower safety stock results in lower inventory costs – but results in lower service levels and unhappy customers
- The question we need to ask is how to balance service level vs. inventory costs

ABC Ranking Report

PAGE	1	ABC RANKING REPORT	į.	03:18:10pm 21 Apr 2006
WHSE	ITEM NO	ITEM.DESC	VBL	TOT.SALES.DEM.MOS
001	104	ULTRA RED PLASTIC DESK	A	314,330.00
001	513029-54	OLYMPIC UNISER SWEATER	A	156,690.00
001	117155-120	ADVANTAGE MENS BOOT	A	152,736.00
001	117155-070	ADVANTAGE MENS BOOT	A	149,640.00
001	117155-127	ADVANTAGE MENS BOOT	A	145,512.00
001	513029-44	OLYMPIC UNISER SWEATER	A	142,650.00
001	117155-065	ADVANTAGE MENS BOOT	A	141,900.00
001	513029-56	OLYMPIC UNISER SWEATER	A	138,150.00
001	117155-125	ADVANTAGE MENS BOOT	A	136,740.00
001	117155-075	ADVANTAGE MENS BOOT	A	134,934.00
001	513029-46	OLYMPIC UNISEX SWEATER	В	130,500.00
001	103	BROWN PLASTIC DESK	В	130,300.00
001	513029-48	OLYMPIC UNISEX SWEATER	В	111,375.00
001	117155-105	ADVANTAGE MENS BOOT	B	104,232.00
001	MINE	TEST PRODUCT	В	94,576.00
001	513029-50	OLYMPIC UNISER SWEATER	В	98,975.00
001	513029-52	OLYMPIC unisex SWEATER	В	93,025.00
001	ARWKCF14	CARPET FRESH 14 OZ	B	70,965.00
001	102	BLUE DESK	B	52,500.00
001	513029-42	OLYMPIC UNISER SWEATER	В	TI 450
001	ARWKCF22	CARPET FRESH 22 OZ	C	The ABC
001	BC460	TEST PRODUCT	C	

RED PLASTIC DESK.

CARPET FRESH 9 02

HVY DUTY STICK UP

PAR - BACK

REFRIG STICK UP 2 PK

STICK UP DEOD SPRING

STICK UP DEOD LEMON

NO FRILLS REFRIG STICK UP

NO FRILLS STICK UP EVRGRN

ULTRA BLUE PLASTIC DESK

STICK UP DBOD EVERGREEN

NO FRILLS STICK UP HVYDTY

NO PRILLS STICK UP SPRING

NO FRILLS STICK UP LEMON

001 101

001 105

001 NFSU-RE

001 ARWKSU-L

001 ARWESU-E

001 NFSU-HD

001 NFSU-L

001 ARWKCF9

001 NFSU-8

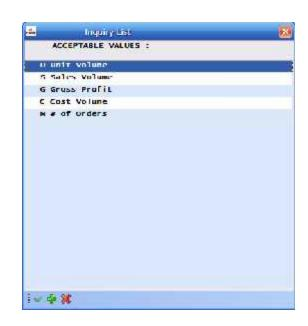
081 482

001 ARWKSU-S

001 ARWKSU-RE

001 ARWKSU-HD

001 NFSU-E



The ABC Ranking Report will show your products organized by ABCD as determined in the update.

29,250.00 27,270.08 25,821.30 22,929.60 22,639.72 21,567.00 21,277.50 21,216.00 18,439.20

c

C

C

C

C

C

C

C

D

D

D

D

D

Inventory Analysis Report

222

40

35

EA

EA

10.00

48.00

50.00

5.00

50.00

2220.00

1920.00

1750.00

1740.00

1600.00

96.352 228



SOLD OVER THE PAST YEAR STILL IN STOCK VALUE CUMULATIVE UNITS SOLD IN PAST COST PER EXTENDED & OF ALL NOW IN OF STOCK * OF TOTAL DESCRIPTION PRODUCT UM 12 MONTHS UNIT COST AT COST

This report is an excellent tool to analyze the percentage performance of inventory value versus sales generation. As you can see on this report about 20% of the inventory is producing 80% of sales. This means that there is a lot of money and warehouse space tied up in inventory that is not very productive. Using this report to analyze the sales potential and effectiveness of your inventory can help you to greatly reduce this waste of valuable space and money.

RJA REBATE TEST

HVY DUTY STICK UP

PAD - BACK

TEST PRODUCT

TEST

RJA 402

109

ARWKSU-HD

16.589	550	55000.00	6.544	
27.666	415	47725.00	12.222	
33.386	210	27594.00	15.505	
38.136	108	23733.00	18.328	
42.885	147	13759.20	19.965	
46.746	25	3750.00	20.412	
50.275	76	9120.00	21.497	
53.701	4	76.00	21.506	
56.546	87	4036.80	21.986	
59.298	560	11760.00	23.385	
61.959	93	4315.20	23.899	
64.525	85	3773.15	24.347	
67.090	12	532.68	24.411	
69.547	141	6542.40	25.189	
71.955	2	88.78	25.200	
74.227	72	3196.08	25.580	
76.362	22	976.58	25.696	
78.450	130	6032.00	26.414	
80.526	72	3196.08	26.794	_
82.471	86	3990.40	27.269	
64.231	20	920.00	27.373	
85.725	62	2876.80	27.722	
87.196	4-	-2000.00	27.484	
88.391	85	3773.15	27.933	
89.310	27	6750.00	28.736	
90.190	251	11646.40	30.121	
90.962	100	3500.00	30.538	
91.655	3	30.00	30.541	
92.270	85	780.30	30.634	
92.785	36	3600.00	31.062	
93.292	101	737.30	31.150	
93.741	898	8153.84	32.120	
94.148	3	33.00	32.124	
94.548	39	284.70	32.158	
94.899	3.0	219.00	32.184	
95.229	45	20250.00	34.593	
95.556	800	8000.00	35.545	
95.838	97	4656.00	36.099	
96.096	0	0.00	36.099	
00 000	10.00.00	4440 00	Se Ser	

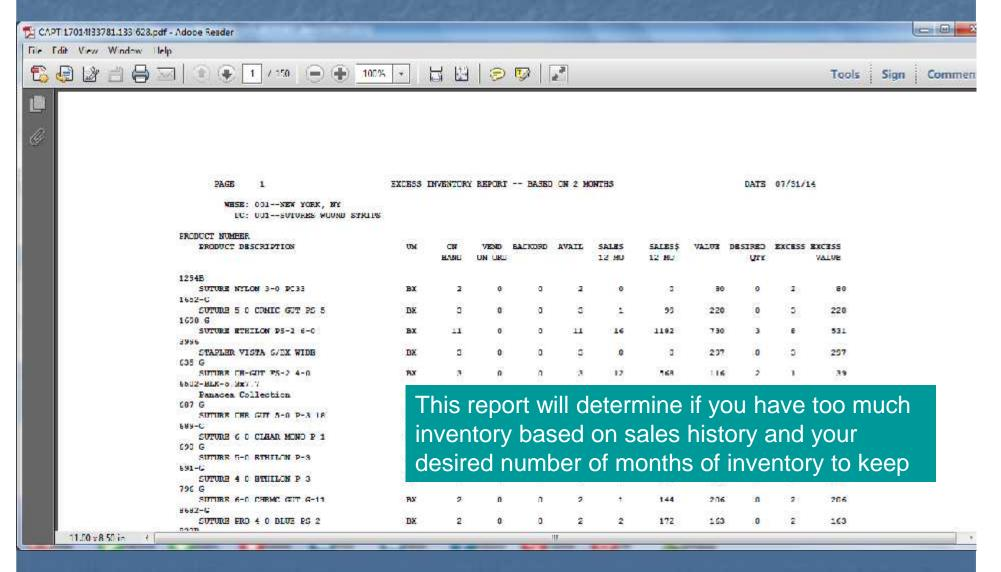
1140.00

5350.00

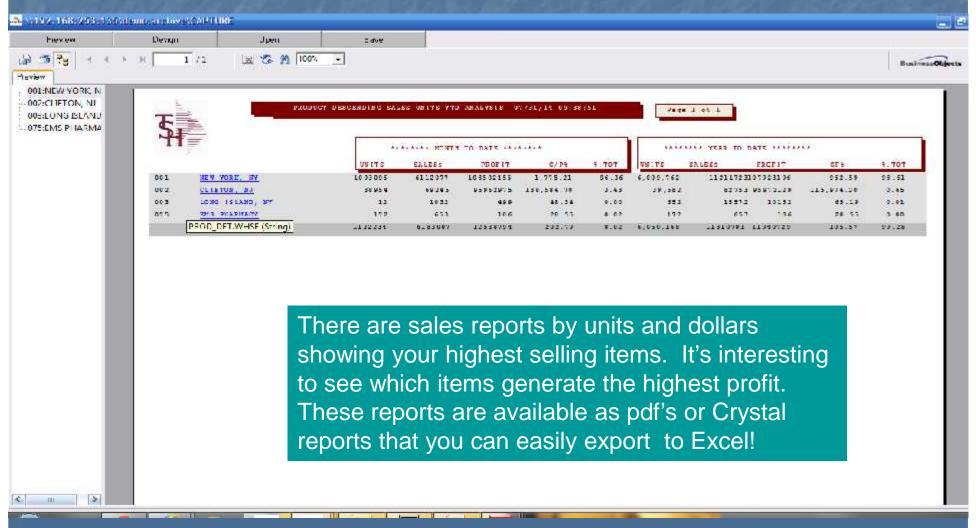
36.235

36.871

Excess Inventory



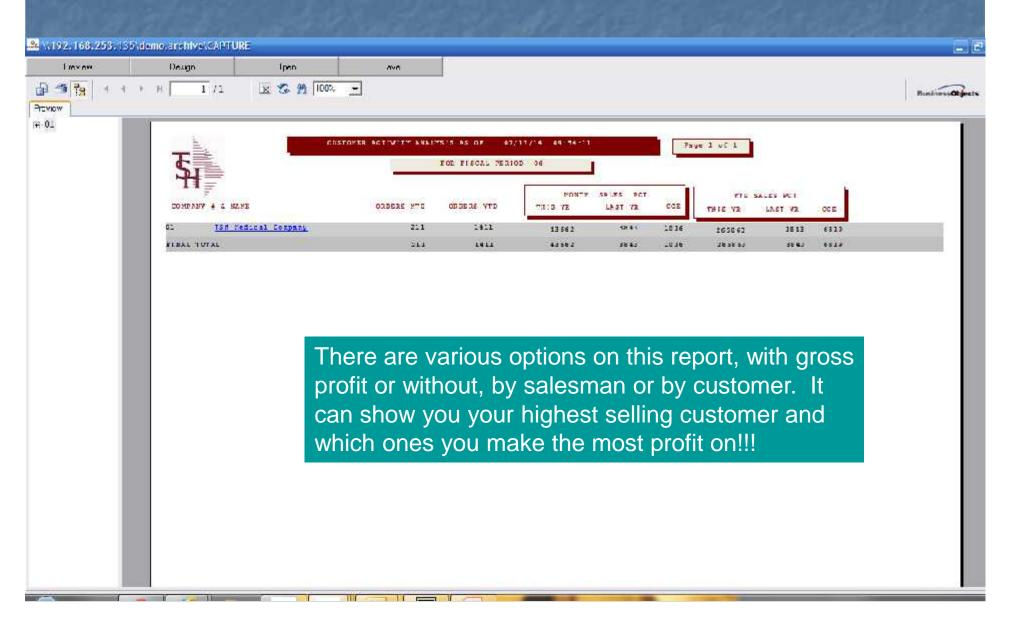
Descending Product Sales by Units or Dollars



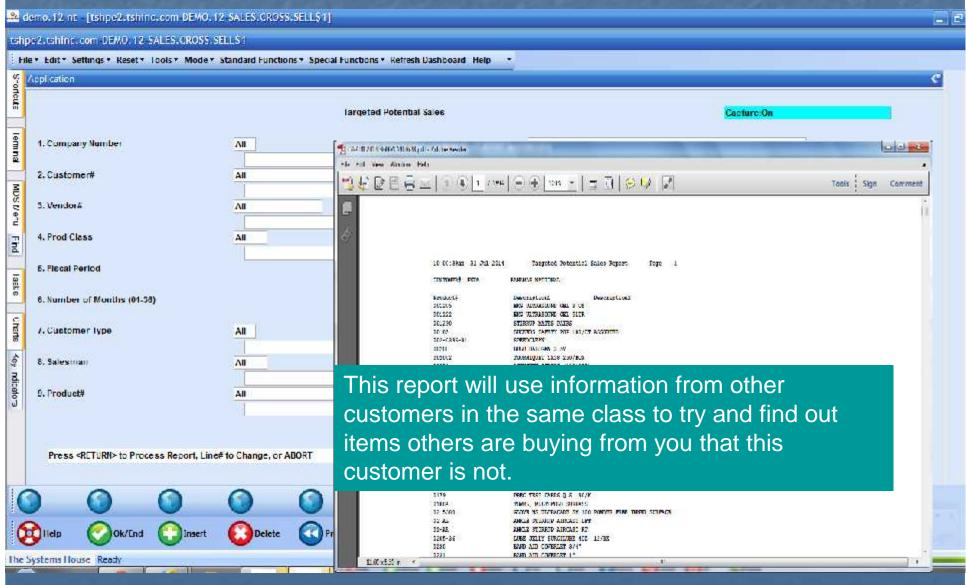
Reports to help monitor customers

- Customer Activity Reports
- Missing Sales Report
- Targeted Potential Sales

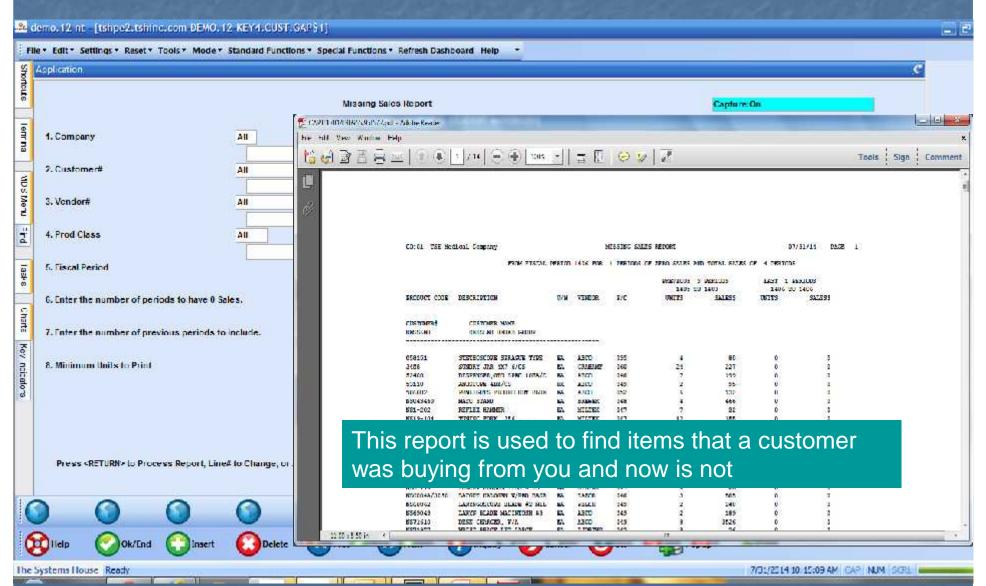
Customer Activity Reports



Targeted Sales



Missing Sales



MDS Files

 Lets discuss files used in MDS and how and when they are updated

Core System Files



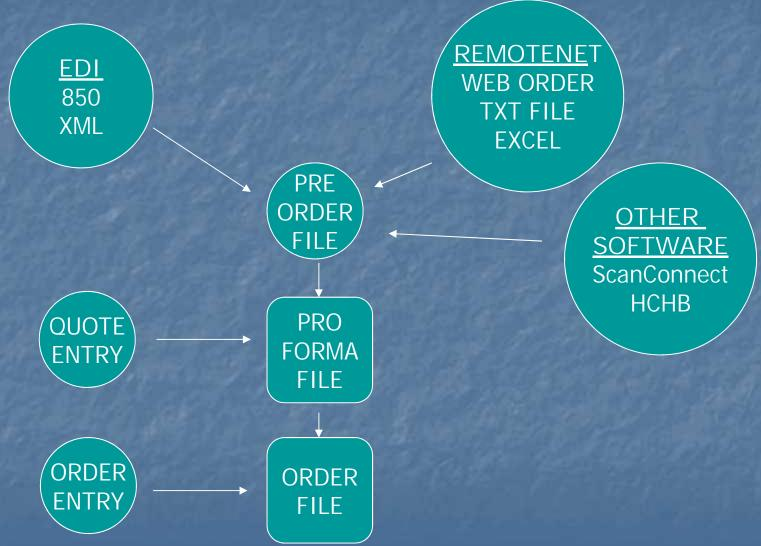
How Information is Processed

- Order is generated
 - Contains customer po and backorders
- Order flows thru MDS
- Order creates a release
- A backorder creates a release
- A release
 - Creates an invoice, updates sales and inventory

How an order gets into MDS

- 850 EDI or XML file received and processed
- Remote Net
 - Customer enters an order, uploads a text file, or an Excel spreadsheet
- Upload using other software products
 - ScanConnect or Homecare Homebase
- Customer Service converts a quote
- Customer Service enters an order

How an order gets to MDS



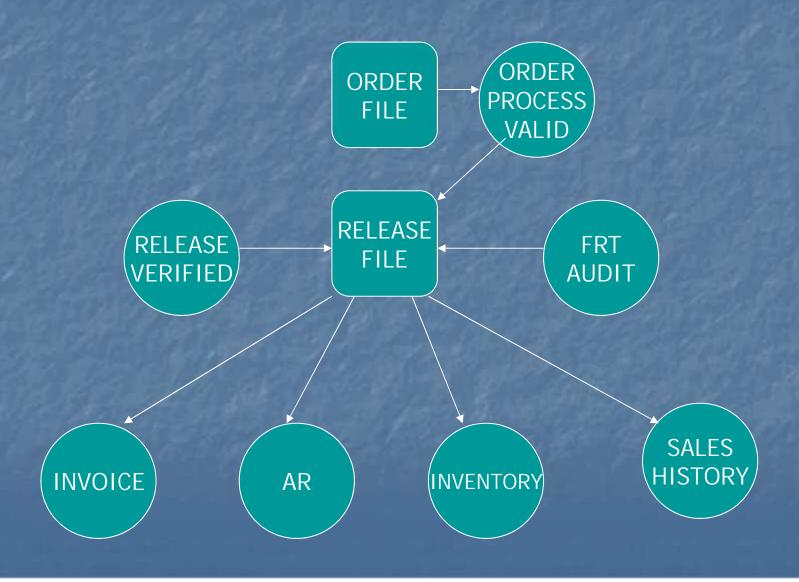
Order processing validation

- Credit Checking
- Customer Pricing
- Order Holds (Manual, Pharma, Credit, Price)
- Product Availability
- When all of the checks are completed a release is created

Release Processing

- Release is generated when product is available
- Pick Ticket is printed
- Verification updates release with ship quantities, locations, and carton contents, inventory files are also updated
- Shipping update adds freight to the release from UPS, FEDEX, etc.
- Invoice, A/R, inventory, and sales history are updated with invoice information

Release Creation



Maintaining Existing Data

- Order Maintenance
 - Used to modify order and first release until shipped
 - Cancel an order or backorder
 - Modify unshipped product, increase / decrease quantity, override price, add comments
 - Modify header and total time information

Maintaining Drop Ship Orders

- Order Maintenance
 - Can be used to increase or decrease qty on the order and purchase order until received / invoiced
 - Once received / invoiced only the order is changed
- Purchase Order Maintenance
 - Used to modify cost, discount, required date and to add comments to the purchase order

Maintaining Existing Data

- Release Preview
 - Backorder release and change backorder priority
 - Remove invoice complete indicator
 - Remove ship complete indicator

Other Processes

- Invoice and Credit Memo Voids
- One Step Invoicing
- Credit Memo / Return Authorizations
- Consignment Billing
- Transfer Entry

These all update the release file

How information is processed

- Order is Generated
 - Contains Customer Po and Backorders
- Order flows thru MDS
- Order Creates a Release
- A Backorder Creates a Release
- A Release
 - Creates a Invoice, Updates Sales and Inventory



Recap

- Tools to help solve customer service questions
- Helpful reports to keep billing from being held up
- Reports to keep the inventory that you are selling and get rid of dead inventory
- How files are updated in MDS